

Commercial & Development List

Date: 16th January 2025

For full colour particulars of any of the properties, please telephone our office or send us an email.



Framlingham

Ref: B202/JG

A prominent retail unit or office premises in a prime position in Framlingham.

Within this leaflet are brief details of Commercial properties and Development opportunities in the Suffolk area.

Full particulars of each are available on request.

The particulars and the descriptions and measurements herein do not form part of any contract and whilst every effort has been made to ensure accuracy this cannot be guaranteed.

Contact Us



Clarke and Simpson
Well Close Square **Fr**amlingham Suffolk IP13 9DU T: 01728 724200 F: 01728 724667

> And The London Office 87 St James Street London SW1A 1PL

email@clarkeandsimpson.co.uk www.clarkeandsimpson.co.uk













Stowmarket





A substantial warehouse of just under 11,000 sq ft, with parking, located on the Tomo Industrial Estate.

A clear space warehouse extending to approximately 1,010 sqm (10,967 sq ft) with loading ramp and car park to front. Available on a new full repairing and insuring lease on terms to be agreed.

TO LET £47,500 PAX + VAT

Ref: B114

Stowmarket



A mid-terrace, light industrial unit of steel portal frame construction over block base and pitched roof.

A mid– terrace, light industrial unit / warehouse providing 5,394 sq. ft (501.1 sqm) of space with an eaves height of 3.78m and ridge height of 5.22m, roller shutter door, kitchen and WC facilities.

TO LET £35,000

Ref: B228/RB

Ipswich - Buttermarket




A substantial and prominent retail premises, close to the Buttermarket.

A ground and extensive first floor retail sales premises comprising ground floor sales, first floor sales, staff room, changing room, office, second floor store and basement.

TO LET £35,000 PAX

Ref: B083/RB

Mendlesham, Nr Stowmarket





 $Two\ substantial\ industrial\ buildings\ each\ of\ 805 sq.m\ (8661 sq.ft)\ situated\ just\ off\ the\ A140\ in\ Mendlesham.$

Two substantial industrial buildings of 805sqm each, available separately or together. Former agricultural buildings but now benefitting from B2 (General Industrial) planning consent.

Available Immediately.

TO LET £30,000 Ref: B190/JG

Washbrook



Former motorcycle repair/MOT/Garage premises/Forecourt with potential for establishing new motor related businesses, including car sales and/or dispensing fuel.

Garage premises with workshops, showroom, shop/office and forecourt offering 223.5 sqm of commercial space. Available Immediately.

TO LET £28,500 PAX LET STR Ref: B233/RB

Ipswich - Upper Brook Street



A terraced shop on two storeys extending in all to 1,676 sq ft (155.72 sqm). Ground floor with fully glazed frontage, reception areas, 4 consulting rooms and repair room. First floor with 2 offices, consulting room, storage cupboards, WCs and modern kitchen. The shop has suspended ceilings and is air conditioned to part. Available on a new lease on terms to be agreed

TO LET £24,000 Ref: B015/RB

Clopton, Nr Ipswich






A light industrial unit / workshop of 445sq.m situated in the rural village of Clopton.

A light industrial unit which provides both workshop/warehousing and office space of 445sqm (4784q.ft) in the rural village of Clopton, 8 miles to the North of Ipswich. Available Immediately)

TO LET £23,000 PAX Ref: B212A/JG

Redgrave





A range of business/storage units in a rural, yet accessible location with good access to the A143 and A1066 in Redgrave.

A range of secured business or storage units forming Bridge Farm, Redgrave. Up to 28,160 sqft available at £2 per sqft.

TO LET £19,044 PAX Ref: B076/JG

Henley, Nr Ipswich





A well appointed, detached workshop/office premises of 281sqm in Henley, 6 miles to the north of Ipswich.

A converted barn, providing office/workshop space of 281sqm (3020sq.ft). The property comprises one main barn which has open plan workspaces, two offices and welfare facilities with allocated parking adjoining the unit.

TO LET from £15,000 PA

Ref: P5583/JG

Felixstowe - Hamilton Road



A substantial and well fitted retail unit, suitable for a variety of uses (STP) and with excellent frontage along the main shopping thoroughfare in Felixstowe.

TO LET £15,000 PAX + VAT Ref: B084/RB

Ipswich - Upper Orwell Street



A substantial, double fronted mixed use property-rarely available to let.

A substantial double fronted property which has been refurbished, and benefitting from ventilation via commercial kitchen extractor fans. Available to let on a new full repairing lease on terms to be agreed.

TO LET £15,000 PAX

Ref: B217/RB

Ipswich, Orwell Place



Extensive Retail Premises with Wine bar/Restaurant potential, subject to planning.

Modern Open Plan Space, Extensive Basement, New Lease, Available from April 2025

TO LET £13,500 PAX

Ref: B011D/RB

Clopton



A light industrial unit / workshop of 291sq.m situated in the rural village of Clopton.

A light industrial unit which provides both workshop/warehousing and office space of 291sqm (3125sq.ft) in the rural village of Clopton, 8 miles to the North of Ipswich. The property offers a central workshop space with six offices/stores surrounding, alongside a WC/kitchen.

TO LET £12,500 PAX LET STR Ref

Ref: B215A/JG

Ipswich - Princes Street



Self contained first and second floor offices to let within an attractive building in Ipswich Town Centre.

Attractive first and second floor offices, shared kitchen and WCs plus private Wc, gas central heating. Available from March 2025.

TO LET £10,000 PAX

Ref: B085A/RB

Ipswich - Friars Courtyard, Princes Street



A newly redecorated, self-contained two storey office building with parking, in a prime location in the heart of Ipswich's business centre.

Offering 1,020 sq ft (95.2 sqm) of accommodation with two car parking spaces.

TO LET £9,500 PAX + VAT Ref: B115/RB

Ipswich - Friars Courtyard, Princes Street



A modern refurbished office on the first floor to let in the town

A prominent first floor office comprising of 1,340 Sq ft in Ipswich Town Centre

TO LET £8,750 PAX + VAT Ref: B058/RB

Stowmarket



An inexpensive suite of self contained first floor offices, together with two parking spaces located on the Tomo Industrial Estate.

Including shared entrance, large open plan office, smaller additional office, kitchen and two stores, extending in all to approximately 93.6 sqm (1,007 sq ft).

TO LET £8,004 PAX

Ref: B114/RB

Ipswich - Dove Street



First floor, flexible workrooms with potential for offices, meeting space, education use, showroom or storage.

Workrooms with potential for offices, meeting space, educational use, showroom or storage. Close to Ipswich Education Campus 1 Car Parking Space. Available from February 2025.

TO LET £8,000 PAX

Ref: B231A/RB

Ipswich - St Nicholas Street



A well located shop or office premises in a prominent trading position along St Nicholas Street, between the town centre and waterfront in Ipswich.

Extending to approximately 495 sq ft (46 sqm) comprising a ground floor retailing area together with kitchen and basement.

TO LET £8,000 PAX

Ref: B053/RB

Great Oakley, Essex



A small store $\!\!\!/$ workshop of 73sqm located in a rural position in Great Oakley.

A small store or workshop of 73sq.m (793sq.ft). Open plan space with internal dimensions of $11.72 \,\mathrm{m} \times 6.29 \,\mathrm{m}$.

TO LET £6,500 PAX

Ref: B193/JG

Kenton, Nr Debenham



A unique opportunity to rent a commercial kitchen, located at The Food Hub on the Kenton Hall Estate.

Kitchen space with extraction, ambient room and walk-in fridge, alongside further commercial kitchen fittings and fixtures.

TO LET £6,000 PAX

Ref: B175A/JG

Framlingham





First floor office (or retail) premises situated just off Bridge Street in the heart of Framlingham Town.

A well laid out and appointed first floor office suite extending to 52sq.m (560sq.ft). Town centre location. Available Immediately.

TO LET £5,400 PAX Ref: P5237/JG

Ipswich, Crown Chambers, Crown Street




Prominent landmark shops and offices, which have been fully refurbished and redecorated, in a town centre location with on site car parking.

Comprising three ground floor retail premises and five first floor offices.

TO LET ROA Ref: B030/RB

Dallinghoo - Building 304



A storage premises in East Suffolk, located close to the A12 and the popular town of Woodbridge.

A storage unit extending to 94.7 sqft (8.81 sqm) - situated in rural yet Suitable for a variety of uses, situated in a rural yet convenient location, just north of Woodbridge.

TO LET £1,200 PAX

Ref: C931/N

Commercial Properties - For Sale

Ipswich - Princes Street & Elm Street



A substantial mixed use, fully let investment opportunity producing a gross income of £70,645 PA $\,$

A substantial mixed use investment opportunity that is fully let and currently generates a combined commercial and residential income of $\pounds 70,645$ PAX comprising two retail units and three apartments.

Guide Price £825,000 + VAT to part Ref: B086/RB

Ipswich - Westgate Street



On the instructions of Luke Charelton Fixed Charge Receiver for Everyday Finance DAC A prominent freehold investment opportunity comprising 2 town centre retail properties, fully let and income producing. Attractive town centre retail properties with substantial upper parts. Fully let & generating a total gross income of £37,000 pa offering potential asset management opportunities.

Guide Price £310,000

Ref: B104/RB

Grundisburgh, Nr Woodbridge





An income producing investment opportunity comprising a retail unit and 2 bedroom apartment, in the centre of the desirable village of Grundisburgh.

The Old Post Office Flat - Comprising entrance lobby, kitchen/breakfast room, sitting room, two bedrooms and bathroom. Let on a 12 month AST from 1st February 2025 paying £850 pcm.

The Old Post Office/Deli - Approximately 600 sq ft (55 sqm) of retailing, seating and serving area together with WC and ancillary storage. Let on a 5 year business tenancy from September 2024 paying £750 pcm.

Guide Price £295,000 Ref: P7384/J

Ipswich - Upper Brook Street





A terraced shop on two storeys extending in all to 1,676 sq ft (155.72 sqm). Ground floor with fully glazed frontage, reception areas, 4 consulting rooms and repair room. First floor with 2 offices, consulting room, storage cupboards, WCs and modern kitchen. The shop has suspended ceilings and is air conditioned to part.

Available To Let or For Sale

OIRO £275,000 Ref: B015/RB

Commercial Properties - For Sale

Darsham





A rare opportunity to acquire a versatile commercial building with yard in a convenient location just off the A12 in Darsham, Suffolk.

Good proximity to Sizewell C. Vacant possession upon completion.

Guide Price £260,000 Ref: B238/JG

Halesworth





A rare freehold opportunity of four apartments with two held in-hand and let on Assured Shorthold Tenancies, with the remaining two subject to long-leasehold interests.

Currently producing £14,940 per annum from two ASTs.

Guide Price £255,000 Ref: B181/JG

Leiston



An opportunity to purchase a spacious two bedroom flat together with an income producing shop/office in the centre of the town. Fully Let, terraced investment comprising ground floor commercial premises occupied by Flick & Son Ltd with a large 2 bed self contained flat above (with both front & rear access).

Guide Price £249, 500 Re

Ref: B219/RB

Framlingham



A prominent retail unit or office premises in a prime position in Framlingham.

A ground floor retail unit or office premises extending to approximately 491 square feet (46 sqm). Retail area or office with storeroom and WC. For sale with vacant

Guide Price £165,000

Ref: B202/JG

Building Plots & Development Properties

Easton

A stunning plot with rare Paragraph 84 planning permission for an exceptional design-led, self-sufficient contemporary country house that pays attention to space, light and nature for those who wish to live in a more thoughtful and sustainable way.

Guide Price £850,000

Ref: P7443/C



A residential development site with planning permission for the creation of 7 dwellings comprising 4 conversions and 3 new dwellings on a site of nearly 1.5 acres in all, to the south of Leiston's town centre.

OIEO £500,000 SSTC

Ref: P6902/J



A residential development site of nearly 3/4 acre with pp for the erection of 3 detached dwellings, on the edge of Debach, near Woodbridge.

Guide Price £450,000 SSTC

Ref: P7419/J

Yoxford



A residential development site with outline planning permission for the construction of two detached dwellings on a site of just under 1.5 acres within the Parish of Yoxford

Guide Price £385,000

Ref: P7506/C

Ashfield





A stunning rural building plot, overlooking adjacent meadowland between Ashfield and Earl Soham, extending to approximately 1.2 acres (0.49 hectares) with planning permission for the erection of an impressive, contemporary designed dwelling of approximately 2,150 sq ft (200 sqm) offering entrance hall, open-plan kitchen/dining/living room, study, utility room and cloakroom on the ground floor. On the first floor there will be a galleried landing area, principal bedroom with dressing area and en-suite bathroom, two further double bedrooms and an additional bathroom. Generous driveway, double cartlodge and parking area.

Guide Price £365,000 Ref: P7320/J

Building Plots & Development Properties

Somersham, Nr Ipswich



A stunning development opportunity comprising the conversion and extension of an existing barn on a site of approximately 2.5 acres, on the edge of Somersham.

With planning permission for the conversion and extension of an existing barn to create a two double bedroom dwelling of approximately 660 sq ft (61 sqm).

Guide Price £350,000 Ref: P7459/J

Framsden, Nr Otley



An exciting opportunity to acquire a part completed barn conversion occupying a site of nearly a third of an acre with pp to create a 3 bedroom single storey dwelling in a delightful rural location.

Guide Price £320,000

Ref: P7417/J

Stonham Aspal, Near Debenham



A traditional Suffolk barn, together with outbuildings, benefitting from pp for conversion to a 4 bedroom dwelling with annexe, of over 4,500 sq ft, on a site of nearly half an acre, in the well regarded village of Stonham Aspal.

Guide Price £250,000

Ref: P7285/J

Nettlestead, Nr Ipswich



A development site with pp for the erection of 3 new dwellings just outside the village of Somersham, north-west of Ipswich. PP has been granted for the erection of 3 new dwellings inc. a link -detached bungalow, a link-detached house and a detached bungalow following demolition of an existing building on a site of approx 0.27 acres (0.11 hectares) in all.

Guide Price £250,000

Ref: P7043/J

Nettlestead, Nr Ipswich





A Grade II Listed Suffolk barn with planning permission for conversion to a stunning five bedroom dwelling, just outside the village of

The barn has planning permission and listed building consent for conversion to an impressive single dwelling of approx2,600 sq ft (243 sqm) on a site of approximately 0.12 acres (0.05 hectares).

Guide Price £225,000 Ref: P7042/J

Clarke & Simpson Commercial Team



Richard Bertram *MRICS*



Oliver Johnson MRICS MNAEA - Partner



Jack Glover MRICS MNAEA



Jakki Parker MNAEA - PA

Clarke & Simpson is an independent firm of Chartered Surveyors based in Framlingham, Suffolk.

Our commercial property department deals with a wide range of matters as follows:

- Sales
- Lettings
- Professional valuations
- Property management
- Lease renewals
- Rent reviews
- Asset management.

We are also constantly dealing with commercial development opportunities ranging from single building plots to large sites. We are actively involved in the development process, from preplanning at the start to the sale at the end. We always try to see 'the angle' and can offer advice about barn conversions and properties that require general renovation and/or redevelopment. In recent times, we've focused much more on strategic planning opportunities and specialised in helping clients to partner the right developer. Whether this is a house builder or a promoter, we try to maximise a return from their land in the shortest possible time. The current focus concerns the need for a five-year land supply, and we've already been able to help clients achieve some extraordinary returns in quite short time frames.

We pride ourselves on our dedicated, personal and professional service.





About Clarke & Simpson

Clarke and Simpson is based in Framlingham and deals in virtually every aspect of property in Suffolk.

If you would like to be kept informed of our commercial properties please ensure you keep a watchful eye on our website www.clarkeandsimpson.co.uk - as this is updated on a daily basis and full particulars can be downloaded from here. You may also like to set up an alert. Our properties can also be found on Rightmove and On The Market.

Office Opening Hours

Monday	9am - 5pm	Thursday 9 am - 5pm
Tuesday	9am - 5pm	Friday 9 am - 5pm
Wednesday	9am - 5pm	Saturday 9 am - 1pm

Viewings

As far as possible, we will always try and facilitate a viewing at a time to suit you.

Please book well in advance to avoid disappointment and don't forget to let us know if you are unable to attend.

Tel: 01728 724200

Email: email@clarkeandsimpson.co.uk

EPC ratings for all properties (unless Listed/not applicable) are available - please call or email for details.

Need to sell or buy furniture?

If so, our Auction Centre would be pleased to assist — please call 01728 746323











